




























Snack food combinations

This task is about making different combinations of snack food you can buy at the movies.

You will need some scissors, glue and paper for this task.
Your teacher will tell you what to do.

 ice-cream	 drink	 chocolate	 popcorn	 lollypop
 ice-cream	 drink	 chocolate	 popcorn	 lollypop
 ice-cream	 drink	 chocolate	 popcorn	 lollypop
 ice-cream	 drink	 chocolate	 popcorn	 lollypop
 ice-cream	 drink	 chocolate	 popcorn	 lollypop
 ice-cream	 drink	 chocolate	 popcorn	 lollypop