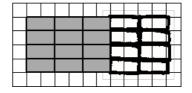
Tessellating bricks

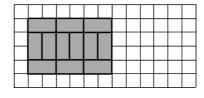
This task is about tessellating shapes.

Frankie built six different patterns out of bricks. Draw in **six or eight** bricks to keep each pattern going. An example has been done for you.

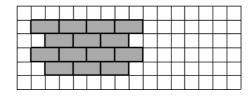
Example: **Eight** bricks have been added to the pattern.



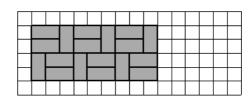
a) Add **eight** bricks to this pattern.



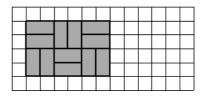
b) Add **eight** bricks to this pattern.



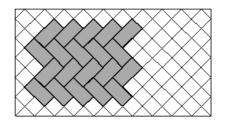
c) Add **six** bricks to this pattern.



d) Add **eight** bricks to this pattern.



e) Add eight bricks to this pattern.



Published on Assessment Resource Banks (https://arbs.nzcer.org.nz)