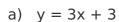
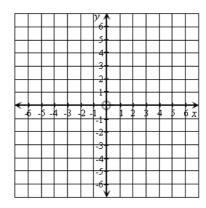
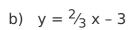
Graphing equations

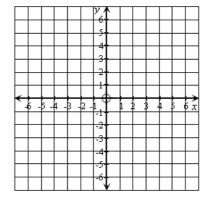
This task is about constructing a graph for a linear equation.

Draw the graph for each of these equations on to the axes provided.

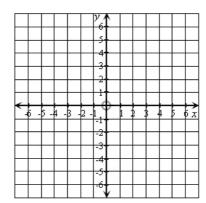








c)
$$y = -x + 3$$



Published on Assessment Resource Banks (https://arbs.nzcer.org.nz)