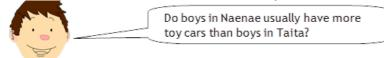
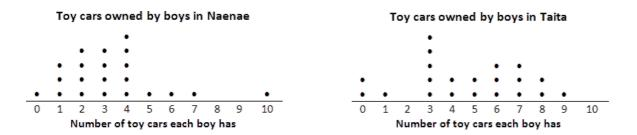
Toy car collections

This task is about comparing information on two graphs.


Ethan wanted to find an answer to his question.



He drew two graphs with the data he collected.



Which of these statements **best** describes these two graphs? *(select one)*



Explain why you chose your answer

Published on Assessment Resource Banks (https://arbs.nzcer.org.nz)